STORAGE Modular shelves

SHELVES FOR LOCKS - Load capacity 200 kg

In painted steel sheet metal

For Series AS 250 (36x27 units) - Dimensions LxDxh 661x555x46 mm

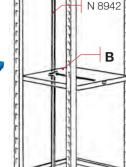
Code N 8924 2000	N 8924/2	Top shelf (closure)	Each €
Code N 8924 3000	N 8924/3	Intermediate shelf (closure)	Each €
Code N 8924 4000	N 8924/4	Base shelf	Each €



For Series AS 251 (36x36 units) - Dimensions LxDxh 661x705x46 mm

Code N 8938 2000	N 8938/2	Top shelf (closure)	Each €	
Code N 8938 3000	N 8938/3	Intermediate shelf (closure)	Each €	
Code N 8938 4000	N 8938/4	Base shelf	Each €	






For Series AS 255 (54x27 units) - Dimensions LxDxh 967x555x46 mm

Code N 8951 2000	N 8951/2	Top shelf (closure)	Each €
Code N 8951 3000	N 8951/3	Intermediate shelf (closure)	Each €
Code N 8951 4000	N 8951/4	Base shelf	Each €

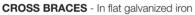
For Series AS 252 (54x36 units) - Dimensions LxDxh 967x705x46 mm

Code N 8959 2000	N 8959/2	Top shelf (closure)	Each €
Code N 8959 3000	N 8959/3	Intermediate shelf (closure)	Each €
Code N 8959 4000	N 8959/4	Base shelf	Each €



For Series AS 253 (64x36 units) - Dimensions LyDyh 1137y705y/6 mm

Tot Series AS 255 (04x56 drifts) - Differsions Exbatt 1107x705x46 friff						
	Code N 8966 2000	N 8966/2	Top shelf (closure)	Each €		
	Code N 8966 3000	N 8966/3	Intermediate shelf (closure)	Each €		
	Code N 8966 4000	N 8966/4	Base shelf	Fach €		



They can replace rear walls since they stabilize the shelf It is recommended to mount them every 4 shelf units

N 8940 - For Series AS 250 (36x27 units) and AS 251 (36x36 units) N 8952 - For Series AS 255 (54x27 units) and AS 252 (54x36 units)
N 8967 - For Series AS 253 (64x36 units)

N 8967 - For Series AS 253 (64X36 units)								
Height min. mm		1500	2500					
Code		N 8940 1500	N 8940 2500					
N 8940	Each €							
Code		N 8952 1500	N 8952 2500					
N 8952	Each €							
Code		N 8967 1500	N 8967 2500					
N 8967	Each €							
For shelf height	mm	1500÷2200	2500÷3000					




CLOSING SYSTEM

It blocks the drawers under the middle or closing shelf, according to the working height

N 8941 - For Series AS 251 (36x36 units) - AS 252 (54x36 units) and AS 253 (64x36 units)

N 8953 - For Series AS 250 (36x27 units) and AS 255 (54x27 units)

Code N 8941 0000	N 8941	Each €
Code N 8953 0000	N 8953	Each €



SAFETY ROD

Stainless steel rod with safety device that allows only one drawer to be opened at a time It is necessary to mount the vertical rod to prevent the shelf from overturning

Useful height	mm	750	900	1050	1150	1225	1400	1525	1650
Code	N 8942	0750	0900	1050	1150	1225	1400	1525	1650
N 8942	Each €								

Assembly excluded